# Schneider KREUZNACH

# Xenon-Emerald Lens F-Mount Series

#### XENON-EMERALD 2.8/100-S

Many camera manufacturers are using the F-Mount bayonet as the camera/lens interface of their high resolution area and line scan cameras. Schneider-Kreuznach has addressed this topic with the new series of industrial XENON EMERALD lenses. These low distortion lenses with an image circle diameter of 43.2mm are compact, robust, lockable in distance and aperture, designed for close up range or infinity and optimized for a uniform image quality over the whole sensor area. The 400-1000 nm broadband coating makes them suitable for applications in the visible and the near infrared spectrum. The option of alternative mounts like e.g. Canon bayonet or M42 thread makes them even more flexible for a wide range of applications in machine vision, quality control, web inspection and other image processing applications.



XENON-EMERALD 2.8/100

#### **Key Features**

- · Robust mechanics for rough industrial environment
- · Compact design and low weight
- · Focus and iris setting lockable
- High resolution optics 400 700 nm (VIS) / 700 1000 nm (NIR)
- · Corrected for close up range
- · Constant MTF over the entire image field

#### **Applications**

- · Machine vision and other imaging applications
- · Quality control
- Web inspection
- · Surface inspection
- · Line scan applications

## **Technical Specifications**

F-number	2.8
Focal length	100.1 mm
Image circle	43.2 mm
Transmission	400 - 1000 nm
Interface	F-Mount
Weight	463 gr.
Option	Other interface on request

# Contact

Jos. Schneider Optische Werke GmbH Ringstraße 132

55543 Bad Kreuznach

Germany

Phone +49 671 601-490

Fax +49 671 601-286

www.schneiderkreuznach.com/industrialoptics industrie@schneiderkreuznach.com

Schneider Asia Pacific Ltd. 20/F Central Tower, 28 Queen's Road Central, Hong Kong

China

Phone +852 8302 0301 Fax +852 8302 4722

www.schneider-asiapacific.com info@schneider-asiapacific.com

Schneider Optics Inc. 285 Oser Ave.

Hauppauge, NY 11788

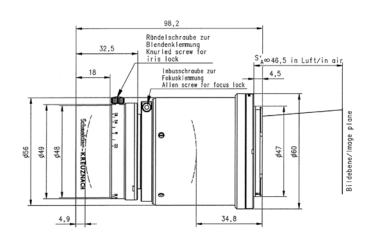
USA

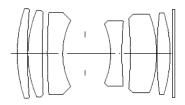
Phone +1 631 761-5000 Fax +1 631 761-5090

www.schneideroptics.com/industrial industrial@schneideroptics.com



# XENON-EMERALD 2.8/100-S

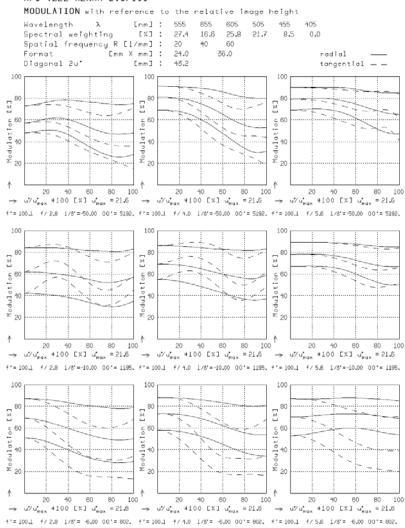




# APO TELE-XENAR 2.8/100

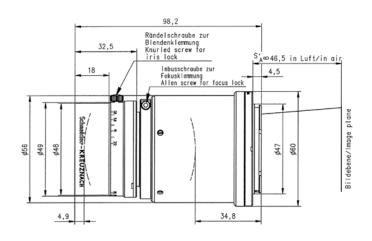
f'	=	100.1	mm	βP	=	1,270	
sF	=	<del>4</del> 8.6	mm	s <sub>EP</sub>	=	30.3	m m
s <b>,</b>	=	75.3	mm	sip	=	-51.8	m m
нн *	=	-16.1	m m	Σd	=	60.2	m m

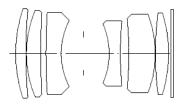
#### APO TELE-XENAR 2.8/100





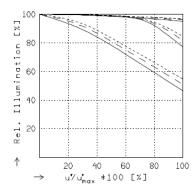
# XENON-EMERALD 2.8/100-S

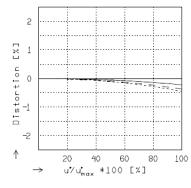


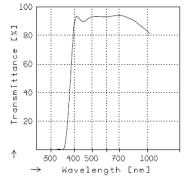


#### APO TELE-XENAR 2.8/100

f' = 100.1 mm 
$$\beta_P^* = 1.270$$
  
 $s_F = -48.6$  mm  $s_{EP} = 30.3$  mm  
 $s_F^* = 75.3$  mm  $s_{AP}^* = -51.8$  mm  
HH' = -16.1 mm  $\Sigma$  d = 60.2 mm







# RELATIVE ILLUMINATION

The relativillumination is shown for the given focal distances or magnifications.

f	/ 2.8	f	/ 4.0	f	/ 5.6	
	ß' = -0.0200		u <sub>max</sub> = 21.6			
	ß' = -0.1000 ß' = -0.1667		$u_{\text{max}}^* = 21.5$ $u_{\text{max}}^* = 21.5$			

# DISTORTION

Distortion is shown for the given focal distances or magnifications. Positive values indicate pincushion distortion and negative values barrel distortion.

#### TRANSMITTANCE

Relative spectral transmittance is shown with reference to wavelength.